NUMBER TILES: MULTIPLICATION



Approximate starting grade: **GRADE 4**

INSTRUCTIONS:

- 1. Choose a puzzle card.
- 2. Use a set of tiles, numbered 0 9.
- 3. Use each tile ONLY ONCE to correctly complete each fact on the puzzle card.

LEVEL 1 CARDS 1 - 3 Multiplication facts with factors of 2.

LEVEL 2 CARDS 4 - 6 Multiplication facts with factors of 2, 5, and 10


LEVEL 3 CARDS 7 - 9 Multiplication facts with factors of 2, 5, 9, and 10

LEVEL 4 CARDS 10 - 12 Multiplication facts with factors of 0, 1, 2, 5, 9, 10 and the squares

LEVEL 5 CARDS 13 - 15 Multiplication facts with factors of 0, 1, 2, 4, 5, 9, 10 and the squares

LEVEL 6 CARDS 16 - 18 Multiplication facts with factors of 0, 1, 2, 3, 4, 5, 9, 10 and the squares


LEVEL 7 CARDS 19 - 30 Basic multiplication facts














X



1 8



Card 13












x 4

= 2




7



x 4

|--|



1 2	3	4	5	6	7	8	9	0
1 2	3	4	5	6	7	8	9	0
1 2	3	4	5	<u>6</u>	7	8	9	0
1 2	3	4	5	<u>6</u>	7	8	9	0
1 2	3	4	5	6	7	8	9	0
1 2	3	4	5	6	7	8	9	0

HOW DID I DO TODAY?

Puzzle Card	
I chose to start with(write fact on lin	
I did very well at	
I found this puzzle card \Box ea	asy 🗖 hard because

NUMBER TILES: MULTIPLICATION

